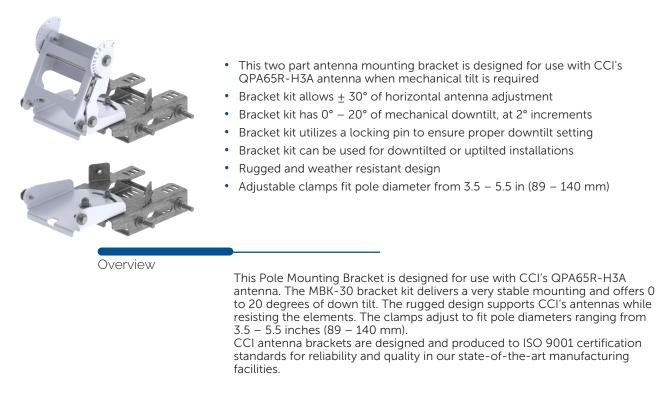


# Antennas

## Mounting Bracket Kit

MBK-30

DATA SHEET



### **Applications**

• Ideal for pole mounting in urban settings

www.cciproducts.com extending wireless performance



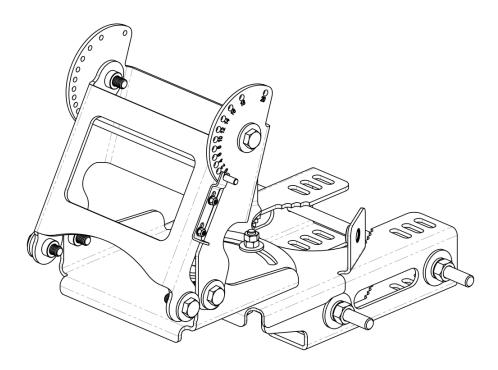
# Antennas

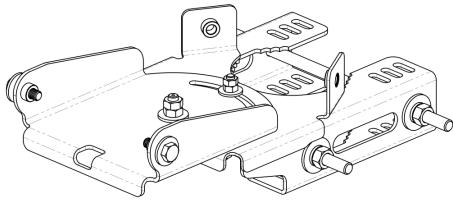
## Mounting Bracket Kit

MBK-30

### SPECIFICATIONS

Mechanical	
Weight	25.8 lbs (11.7 kg)
Mounting Pole Dimension	34.25 in (870 mm)
	3.5 to 5.5 in (89 to 140 mm)
	M10 HHC Screw, DIN 933, ISO 4017 M12 Hex Nut, DIN 934, ISO 4032
Installation Torque	M10-18 ft·lbs (25 N·m), M12-40 ft·lbs (54 N·m)
Mechanical Tilt	0° to 20°





MBK-30

www.cciproducts.com extending wireless performance



**SPECIFICATIONS** 

## Antennas

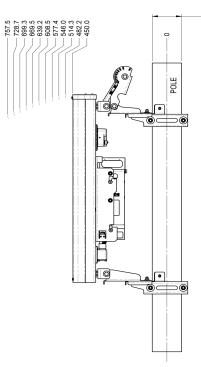
## Mounting Bracket Kit

Ø 88.9 TO Ø 140.0

MBK-30

Mechanical

### QPA65R-H3A ANTENNA DISTANCE FROM POLE BASED ON THE MECHANICAL TILT SETTING



MECHANICAL TILT (°)	DISTANCE FROM POLE
0	450.0
2	482.2
4	514.3
6	546.0
8	577.4
10	608.5
12	639.2
14	669.5
16	699.3
18	728.7
20	757.5

NOTE: ALL MEASUREMENTS BASED ON MM (MILLIMETER)

Mechanical Tilt Setting Chart For QPA65R-H3A

www.cciproducts.com extending wireless performance



# Antennas

### ORDERING

## Mounting Bracket Kit

MBK-30

Parts & Accessories

Model numberMBK-30Overall Weight25.8 lbs (11.7 kg)

www.cciproducts.com extending wireless performance